

BHUTAN COUNTRY PRESENTATION AT THE SUB REGIONAL WORKSHOP ON DATA AND STATISTICS FOR SDG NEW DELHI SEPTEMBER 5-9, 2016

LHABA TSHERING
CHIEF PLANNING OFFICER
PERSPECTIVE PLANNING DIVISION
GROSS NATIONAL HAPPINESS COMM

RINCHEN TSHERING

SR. STATISTICAL OFFICER

NATIONAL STATISTICAL BUNEAU

THIMPHU, BHUTAN

SUB NATIONAL WORKSHOP ON DATA AND



MONITORING NATIONAL DEVELOPMENT PLAN



Approach to Plan Preparation

Results Based Approach

- Priorities both national and sectoral have been articulated as Key Result Areas and key performance indicators (KPIs).
- Based on these National Key Result Areas (NKRAs) and the accompanying KPIs and Sectoral Key Result Areas (SKRAs) and the accompanying KPIs, that were adopted by the GNH Commission, sectors are expected to formulate plans and programmes that will achieve the NKRAs and SKRAs.
- Four pillars of the GNH as well as some of the GNH Indicators integrated into results based framework to facilitate mainstreaming of GNH in the process of formulation of plans and programmes.

PLANNING FRAMEWORK



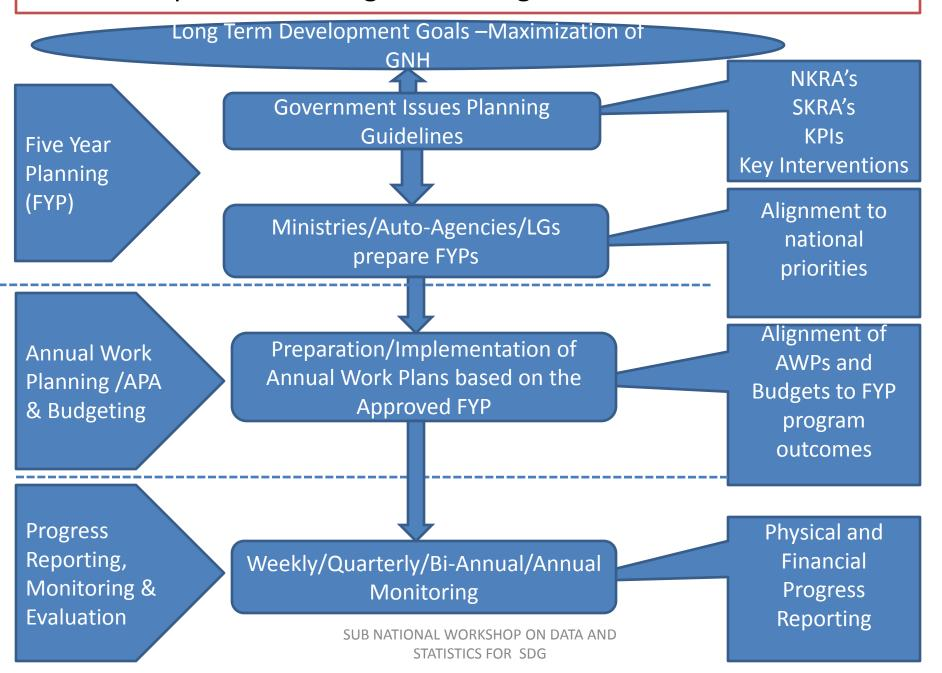


Sector Level Sector Key Result Areas(SKRAs) & Key Performance Indicators (KPIs)

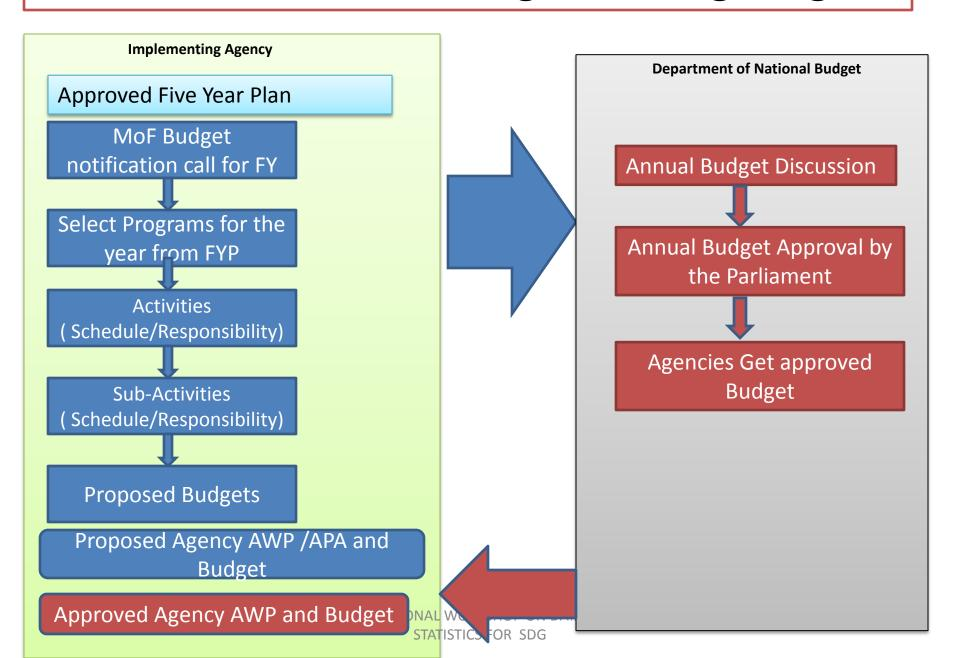
Agency Level

Result Based Programs

Development Planning and Management Process Overview



Annual Work Planning and Budgeting



Monitoring and Evaluation Systems

Planning and Implementation Stages

IT System Used

Five Year planning

National Five Year Plan

Annual Work Planning

Annual Work Plans(AWPs) /APA of Implementing Agencies



GPMS

Annual Budgeting

Annual Budgets of Implementing Agencies based on the AWPs



Plan
Monitoring
& progress
Reporting

Weekly/Quarterly/Bi-Annual/Annual Monitoring/MTR/TR





SUB NATIONAL WORKSHOP ON DATA AND STATISTICS FOR SDG



DATA AND STATISTICS

DATA AND STAISTICS AT THE NATIONAL LEVEN NKRA AND KPIS

National Key Result Area

Pillar 1: Sustainable and equitable socio-economic developmen

Pillar 2: Preservation and

Pillar 3: Preservation of Environment

Pillar 4Good Governance

Key Performance Indicators

- Sustained Eco. Growth
- i) Annual GDP Growth 9-10 percent; ii) Domestic financing to Total Exp. 90 % (60%); iii) Fiscal deficit < 5 % average over plan period;
- Poverty Reduced & MDG
 Plus achieved
- i) Poverty {Income less than 10% (15%); Multidimensional <15 % (25.8%)}; ii) MDG beyond 2015 targets iii) Gini Coeff0.3 (0.35,PAR 2007)

Food secure and sustained

i) Cereal self sufficiency 195,000 Ton/pa (143,638 Ton/pa)

Full employment

i) 2.5 % (3.1%); ii) Youth <5 % (9.3%);

Needs of Vulnerable Group addressed

i) No. of specific targeted interventions for vulnerable groups; ii) No. of incentives, resource centres and programmes for improving quality of parenting.

DATA AND STAISTICS AT THE NATIONAL LEVEL: NKRA AND KPIS

National Key Result Area

Pillar 1: : Sustainable an equitable socio-

Pillar 2: Preservation and Promotion of Culture

Pillar 3: Preservation of Environment

Pillar 4: Good

Key Performance Indicators

Historical, cultural property and Bhutanese identity promoted and preserved.

- i)No of initiatives to promote national language and local dialects, songs, lozey, etc
- ii) GNH value Index (importance of family, friendship, generosity, spiritual faith and compassion).
- iii) Community Relationship index (sense of belongings, trust in neighbors, fairness in community, neighbors helping each other, socialization with neighbors).
- iv) No of Structural Heritage Maintained

Indigenous wisdom, arts and crafts promoted for sustainable rural livelihood

- i) Income of rural households
- ii) No. of people employed in cultural industries
- iii) Exports of indigenous arts and crafts
- iv) Documentation and revival of indigenous wisdom.

DATA AND STAISTICS AT THE NATIONAL LEVEL: NKRA AND KPIS

National Key Result Area

Carbon neutral/Green & climate resilient development

Sustainable
utilization and
management of Natural
Resource

Integrated water utilization and management

Improved disaster resilience and management mainstreamed

ar 1:

: Sustainable and equitable socioeconomic development Pillar 2:

Preservation and Promotion of Culture

Pillar 3: Preservation of Environment

Pillar 4: Good

Key Performance Indicators

- i) Green House Gas Emission ... (2,085.84 Gg (2009)
- ii) Suspended Particulate Matter(mg/sq m) <50
- iii) Pollution Perception Index (GNH Index)
- i) Proportion of forest area under sustainable forest management 12% (6.6 %)
- ii) Implementation of full cost accounting Green accounts developed by 2013.

i)Integrated Water Resource Management Implemented

- i) No. of disaster resilient infrastructure
- ii) No. of disaster preparedness programs implemented.
- iii) Response time (no. of hours within which emergency response time reaches site of disaster)

DATA AND STAISTICS AT THE NATIONAL LEVEL: NKRA AND KPIS

National Key Result Area

Piliar 1:
: Sustainable a
equitable socio
economic
development

Pillar 2: Preservation and Promotion of

Pillar 3: Preservation o Environment

Pillar 4: Good Governance

Key Performance Indicators

- Improved public service delivery, motivated public servants GPMS
- i. Avg Service Delivery TAT reduced by 70% for all G2C, G2B and G2G services
- ii. Average performance rating of government agencies >90 %
- iii. Central Government Performance Index (GNH Index)
- Democracy and Governance strengthened
- i. No. of potential organizations agencified

Gender friendly environment for women's participation

- Women representation in the parliament, DT and GT 10/72 (Parliament); 79 (LG) – Sept. 2011.
- ii. Ratio of female to male in tertiary education 100% (60 %)
- iii. Female unemployment 3 % (4.5); Youth female unemployment 6 % (10.9 %)

Corruption Reduced

i. Corruption Perception Index – below 20 (38/183 (2011) (Transparency International)

Safe Society

i) Nationwide reported crime (annually) – 1,500 (4,199) by age group and gender; ii) People's Perception of safety

category,

16

SUSTAINABLE GALS






































Eleventh Plan vis-à-vis SDGs

- National Key Result Areas (NKRAs)
 - 16 Outcome (key Result Areas)
 - 61 Key Performance Indicators (KPIs)
 - Four dimension
- Sustainable Development Goals
 - 17 Goals
 - 169 Targets
 - Three dimension

Eleventh Plan and SDG- An Assessment

- Internal Mapping Exercise
 - 15 Goals under SDGs already integrated in the 16 NKRAs
- Rapid Integrated Policy Assessment (RIPA)
 - Target level assessment
 - 169 targets against the 11th FYP
 - 143 targets found possibly relevant for Bhutan
 - 134 targets already integrated in our 11th Plan

Snapshot of NKRAs mapping against

| | Susta | inable and | Equitable | Socio- | | | Conservation and Sustainable Utilization | | | | | | | | | |
|-----------|----------------------|------------|-----------|--------|------------|------------|--|--------|--------|---------|------------------------------|---------|---------|---------|---------|---------|
| | Economic Development | | | | of Culture | | of Environment | | | | Promotion of Good Governance | | | | | |
| SDG/NKRAs | NKRA 1 | NKRA 2 | NKRA 3 | NKRA 4 | NKRA 5 | NKRA 6 | NKRA 7 | NKRA 8 | NKRA 9 | NKRA 10 | NKRA 11 | NKRA 12 | NKRA 13 | NKRA 14 | NKRA 15 | NKRA 16 |
| SDG 1 | | | | | | | | | | | | | | | | |
| SDG 2 | | | | | | | | | | | | | | | | |
| SDG 3 | | | | | | | | | | | | | | | | |
| SDG 4 | | | | | | | | | | | | | | | | |
| SDG 5 | | | | | | | | | | | | | | | | |
| SDG 6 | | | | | | | | | | | | | | | | |
| SDG 7 | | | | | | | | | | | | | | | | |
| SDG 8 | | | | | | | | | | | | | | | | |
| SDG 9 | | | | | | | | | | | | | | | | |
| SDG 10 | | | | | | | | | | | | | | | | |
| SDG 11 | | | | | | | | | | | | | | | | |
| SDG 12 | | | | | | | | | | | | | | | | |
| SDG 13 | | | | | | | | | | | | | | | | |
| SDG 14 | | | | | | | | | | | | | | | | |
| SDG 15 | | | | | | | | | | | | | | | | |
| SDG 16 | | | | | | | | | | | | | | | | |
| SDG 17 | | | | | SU | B NATIONAL | . WORK | -00 00 | | AND | | | | | | |

Gap Analysis findings

- At the target level, some gaps identified through RIPA are:
 - Financial inclusion
 - Migration
 - Gender and
 - Social protection

GAP ANALYSIS

| SDG | TARGETS |
|-------------|--|
| SDG 5.4 | Recognize and value unpaid care and domestic work through the provision of public services, infrastructure and social protection policies and the promotion of shared responsibility within the household and the family as nationally appropriate |
| SDG 6.4 | By 2030, substantially increase water-use efficiency across all sectors and ensure sustainable withdrawals and supply of freshwater to address water scarcity and substantially reduce the number of people suffering from water scarcity |
| SDG 8.10 | Strengthen the capacity of domestic financial institutions to encourage and expand access to banking, insurance and financial services for all |
| SDG 10.5 | Improve the regulation and monitoring of global financial markets and institutions and strengthen the implementation of such regulations |
| 1SDG 0.6 | Ensure enhanced representation and voice for developing countries in decision-making in global international economic and financial institutions in order to deliver more effective, credible, accountable and legitimate institutions STATISTICS FOR SDG |

GAP ANALYSIS

| SDG 10.7 | Facilitate orderly, safe, regular and responsible migration and mobility of people, including through the implementation of planned and well-managed migration policies |
|-------------|--|
| SDG 11.7 | By 2030, provide universal access to safe, inclusive and accessible, green and public spaces, in particular for women and children, older persons and persons with disabilities |
| SDG 12.3 | SDG 12.3: By 2030, halve per capita global food waste at the retail and consumer levels and reduce food losses along production and supply chains, including post-harvest losses |
| SDG 15.4 | By 2030, ensure the conservation of mountain ecosystems, including their biodiversity, in order to enhance their capacity to provide benefits that are essential for sustainable development |
| | |
| | |
| | |

Way forward

- Integration of SDGs in the 11th Plan targets where possible
- Integration of SDGs in the 12th Plan
 - Sensitization workshop for both central agencies and local governments

SDG LOCALISATION

- SDG Sensitization Workshop at the National Level: Oct 30 2015
- Three Goals Prioritized:
 - ➤ Goal 15. Protect, restore and promote sustainable use of terrestrial ecosystems, sustainably manage forests, combat desertification, and halt and reverse land degradation and halt biodiversity loss
 - ➤ Goal 13. Take urgent action to combat climate change and its impacts*
 - ➤ Goal 1. End poverty in all its forms everywhere
- SDG Sensitization to Local Government: 2016

RAPID INTEGRATED ASSESSMENT

 Bhutan one of the Priority Countries for SDG Localisation Programme

- Rapid Integrated Assessment in 2015
 - 143 out of 169 Targets Relevant to Bhutan
 Context
 - 134 Target out of 143 prioritized in the current plan

NEXT STEPS/WAY FORWARD

 Mainstream SDG Goals and Targets in the next Five Year Plan

 Mapping Data Ecosystem N Build National Capacity

 Integrate SDG Data and Statistics in the Mainstream Data System



TASHI DELEK!!

SUB NATIONAL WORKSHOP ON DATA AND STATISTICS FOR SDG